





# Power to grow

Poverty is the engine, age is the fuel

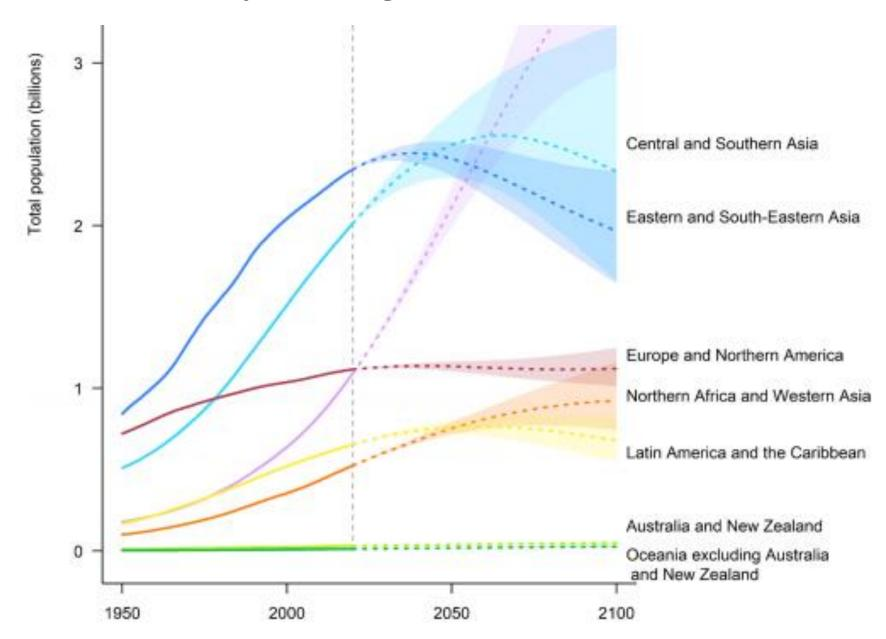






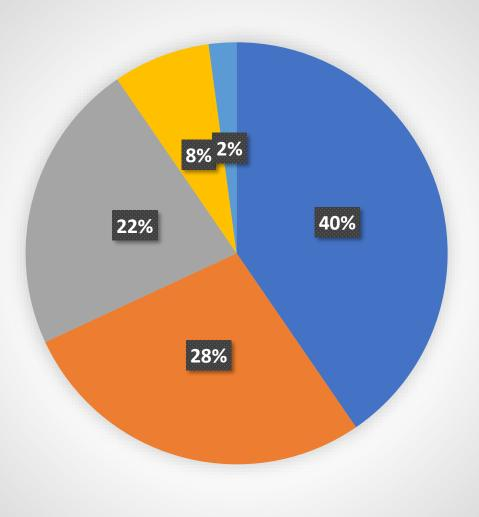
	Nigeria	India	Netherlands
Average age	18,4	28,4	42,1
GDP 2023	3,2	5,4	0,7

## Population growth in Africa and Southern Asia

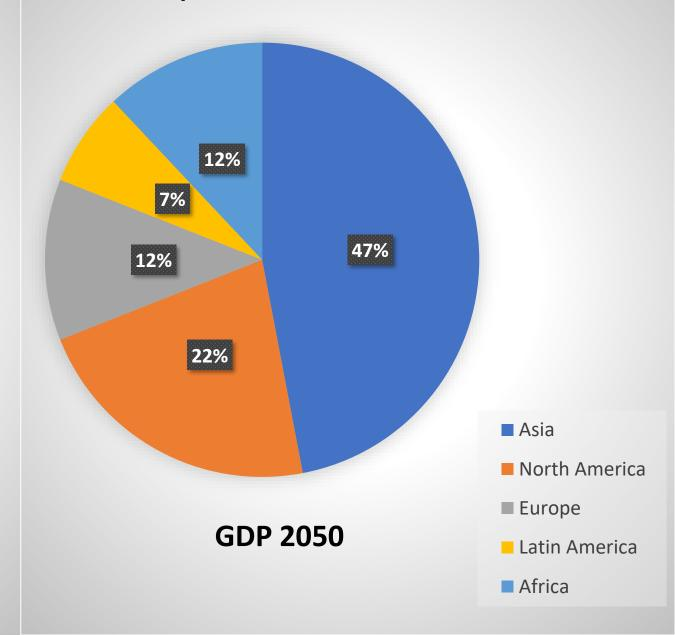





# Europe: declining economic power



**GDP 2022** 






# ... but still a breeding ground of innovation

# The World's Most Innovative Countries

2022 ranking of the Global Innovation Index (100=most innovative)



Takes into account human capital, institutions, technology and creative output, market and business sophistication, among others

Source: World Intellectual Property Organization

# The price of of prosperity

Natural environment

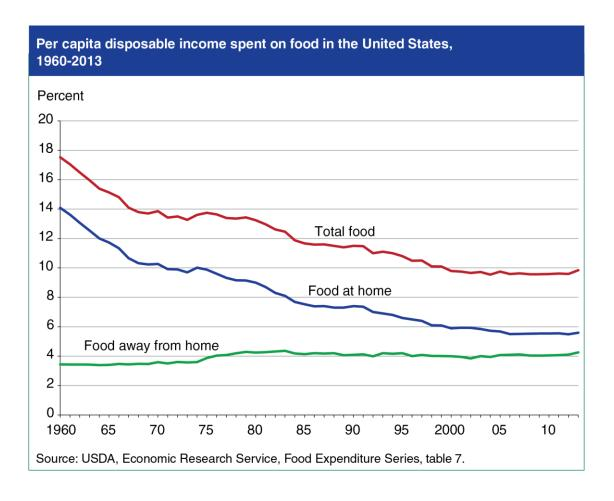


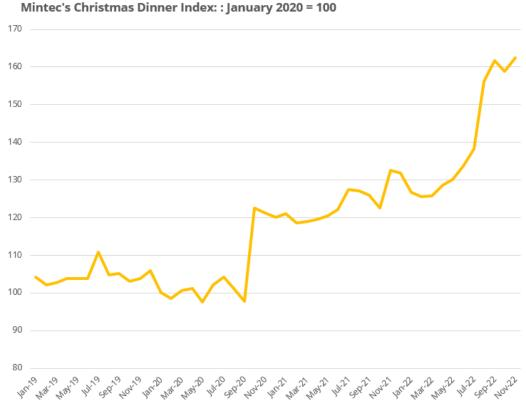
### **Global Risk Report 2023**

six environmental risks feature in the top 10 risks over the next 10 years

2 y	ears	10 years	
1	Cost-of-living crisis	1	Failure to mitigate climate change
2	Natural disasters and extreme weather events	2	Failure of climate-change adaptation
3	Geoeconomic confrontation	3	Natural disasters and extreme weather events
4	Failure to mitigate climate change	4	Biodiversity loss and ecosystem collapse
5	Erosion of social cohesion and societal polarization	5	Large-scale involuntary migration
6	Large-scale environmental damage incidents	6	Natural resource crises
7	Failure of climate change adaptation	7	Erosion of social cohesion and societal polarization
8	Widespread cybercrime and cyber insecurity	8	Widespread cybercrime and cyber insecurity
9	Natural resource crises	9	Geoeconomic confrontation
10	Large-scale involuntary migration	10	Large-scale environmental damage incidents

## Growth perspective subordinate to natural environment









# **Polarization**

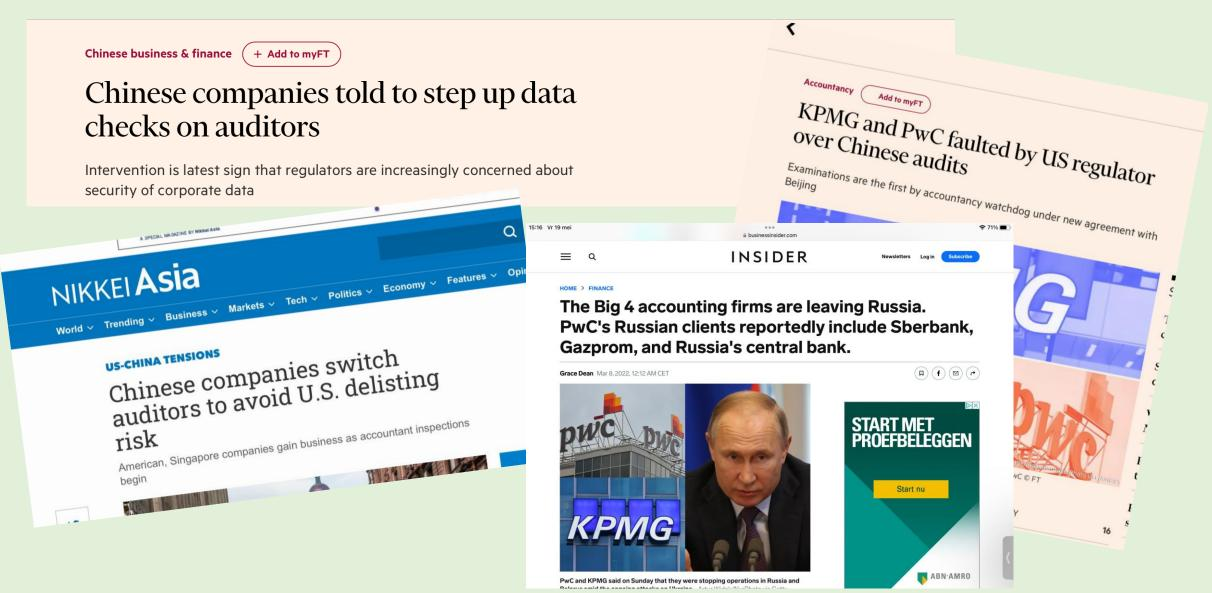
Prosperity subordinate to security

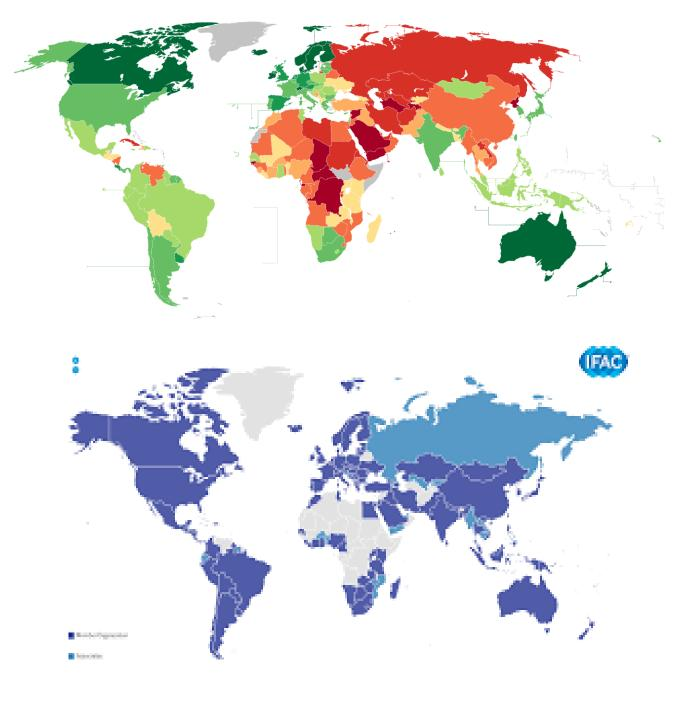




# Rise of multipolar world

accountancy still a global profession?





# Rise of multilporal world

Little attention to standard setters

IFAC representation non-democratic countries

IFAC Board 26 %

IESBA 18 %

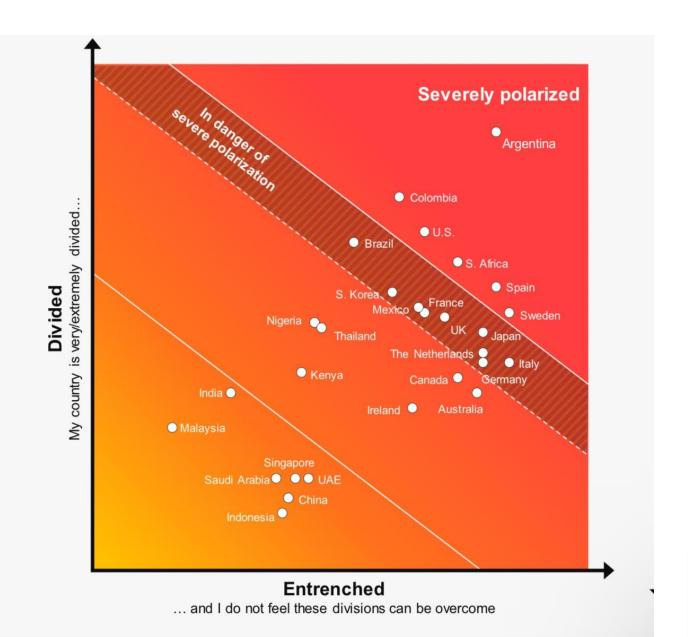
IAASB 0 %



#### **Edelman Trust Barometer 2023**

### Six Countries Severely Polarized

2023 Ede Iman Trust Barometer. POL\_DEG. Using the scale below, please indicate how divided on key societal issues you believe your country is today. 5-point scale; top 2 box, very/extremely divided. POL\_PROG. How likely or unlikely do you think it is that your country will be able to work through or overcome its ideological divisions and lack of agreement on key issues and challenges? 8-point scale; codes 2-5, divisions can't be overcome. General population, by market Data for "entrenched" is POL\_PROG/2-5 filtered by those who feel their country is very/extremely divided (POL\_DEG/4-5). At data is rebased to exclude those that said, "don't know."

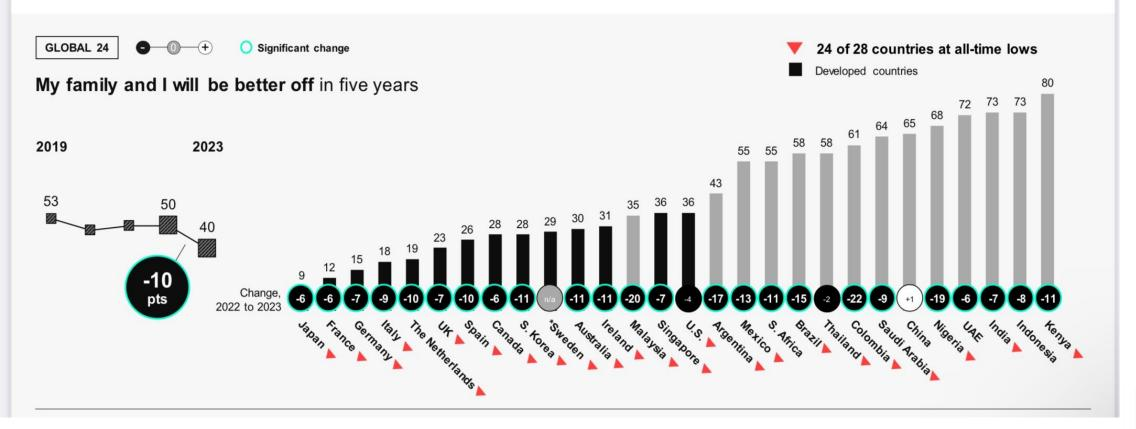




#### **Edelman Trust Barometer 2023**

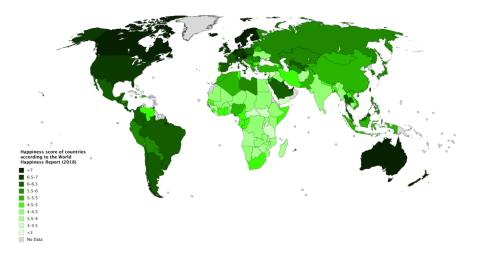
#### **Economic Optimism Collapses**

Percent who say



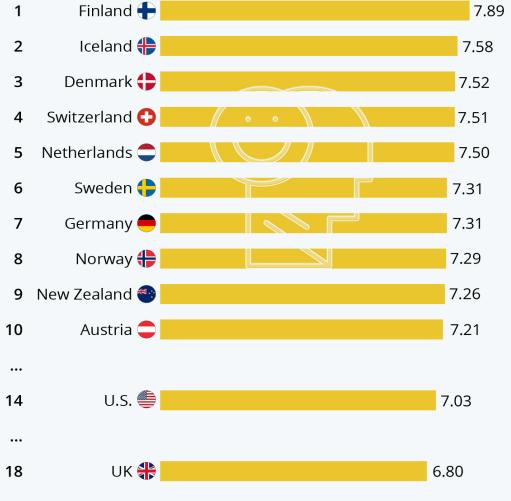






# The Happiest Countries in the World

Ranking of the world's happiest countries by index value (2020)\*



<sup>\*</sup> Based on GDP per capita, social protection, health and life expectancy, freedom of choice, generosity, corruption perception

Source: World Happiness Report



#### **Edelman Trust Barometer 2022**

